

RÄUM

ALUMINIUM WINDOWS AND DOORS





WELCOME

The RÄUM brand signifies luxury and ultimate style, giving you confidence all RÄUM products are designed to offer superior aesthetics, operate smoothly, and are also built to last. As such, RÄUM is positioned at the high-end of the window and door market, where there is high demand for systems which embrace innovation, luxury and performance.

All RÄUM products come covered by our comprehensive **10-Year Manufacturing Guarantee** – including locks, handles, profiles, laminates, and all other components used in the finished product.

High performance meets stand-out aesthetics with RÄUM: A new premium collection of products aimed at the high-end of the home improvement market. Influenced by the German word for 'space', RÄUM encapsulates superior quality, functionality and style to raise the bar in standards for double and triple glazed solutions.




When it comes to installation, we've got you covered – members of our RÄUM Registered Installer Scheme have been rigorously trained, assessed and vetted to give you complete peace of mind, and ensure your project is completed to the very highest standards.

We hope this brochure gives you plenty of inspiration for your next home improvement project – and if you'd like any more information, please don't hesitate to give your Registered RÄUM Installer a call.



RÄUM FEATURES AND BENEFITS







SECURITY

Your home and your family are the most precious things in life, so never compromise on security. RÄUM windows and doors are designed with enhanced security features to keep out even the most determined intruders.



PERFORMANCE

RÄUM offers you a wide and diverse range of windows and doors that provide structural integrity, weather performance, thermal enhancement and security. RÄUM windows and doors comply with and in many cases exceed current building regulations. U values as low as 1.1 are attainable.



PANORAMIC VIEWS

Our range of RÄUM aluminium doors will complement your home with striking panoramic views. The slim aluminium profiles are designed to give you a structurally sound product that will last for many years with minimal maintenance.



GUARANTEE

All RÄUM aluminium windows and doors come covered by our comprehensive 10-Year Manufacturing Guarantee including locks, handles, profiles, laminates, and all other components used in the finished product.





A COLOUR & FINISHES

There are literally hundreds of colours to choose from and you can have a different colour inside and out. You can choose between a matt or gloss finish, or opt for our special Coatex finish. You can even choose one of our realistic wood effect finishes if you prefer.

We offer three colours as standard, Jet Black, Traffic White and Anthracite Grey as well as any RAL colour finishes to order

STANDARD COLOURS









Jet Black and Anthracite Grey are in a matt finish as standard, high gloss option can be selected. Traffic White is satin as standard with high gloss as an option.

COATEX PREMIUM FINISH

Low maintenance, scratch resistant, metallic Coatex finish available in 3 colours as standard.











RÄUM BI-FOLDING DOORS







RÄUM BI-FOLDING DOORS



DOOR CONFIGURATIONS



Contemporary architecture

demands both the highest

performance levels and flexibility

of styling. The RÄUM Bi-Folding

door offers you the freedom of

design with 1 to 7 leaf options,

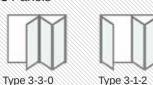
environment.

slim sight line of only 131mm and 4 threshold solutions to suit your

1 Panel 2 Panels



3 Panels



4 Panels



Type 4-4-0



Type 4-1-3



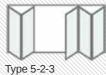
Type 4-2-2

5 Panels



Type 5-5-0





6 Panels



Type 6-6-0

7 Panels



Type 6-1-5



Type 6-3-3





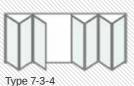
Type 7-7-0



Type 7-1-6



Type 7-2-5



BI-FOLDING DOORS - PRODUCT SPECIFICATIONS

- Industry-leading security tested to PAS24 and Secured by Design accredited
- · Industry-leading thermal insulation -Airtightness Class 4 and Water Resistance Class 9a (600Pa)
- Up to 7 panel combinations with doors opening either inwards or outwards
- U values as low as 1.1 (depending on sealed unit choice)
- · Double and triple glazed options

- Multiple threshold combinations allowing for disabled access
- Maximum height 2.5m (CF68) or 3.0m (CF77)
- Maximum individual panel width 1.0m (CF68 and CF77)
- Slim frame for the best design aesthetics
- Comprehensive range of handles and accessories





COLOUR & FINISHES

There are literally hundreds of colours to choose from and you can have a different colour inside and out. You can choose between a matt or gloss finish, or opt for our special low maintenance, scratch resistant, metallic Coatex finish.

You can even choose one of our realistic wood effect finishes if you prefer.

We offer three colours as standard, Jet Black, Traffic White and Anthracite Grey as well as any RAL colour finishes to order

STANDARD COLOURS



Traffic White RAL 9016





Jet Black and Anthracite Grey are in a matt finish as standard, high gloss option can be selected. Traffic White is satin as standard with high gloss as an option.

COATEX PREMIUM FINISH

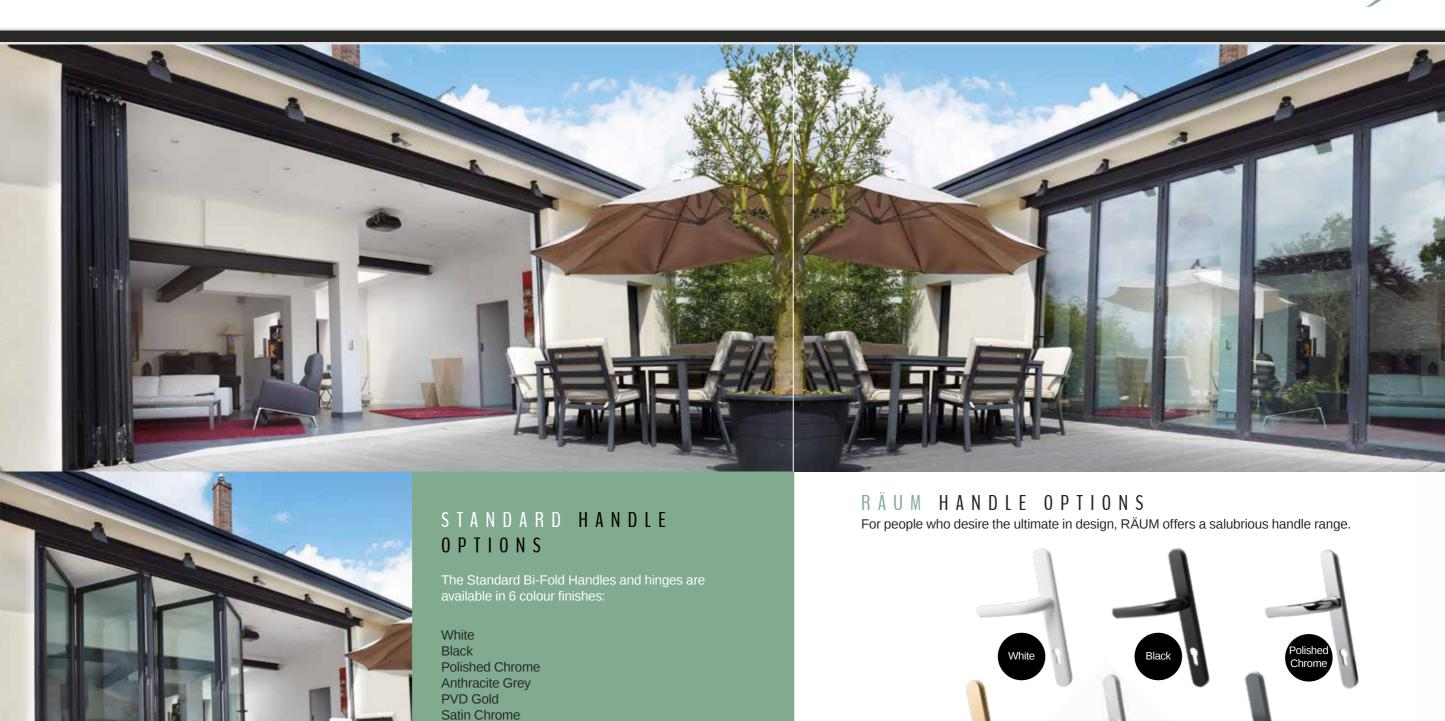
Low maintenance, scratch resistant, metallic Coatex finish available in 3 colours as standard.



Coatex Jet Black RAL 9005

BI-FOLDING DOOR HANDLE OPTIONS





All with intermediate door handles to match, hinges available in Black, White and Silver Grey.





LIFT & SLIDE DOORS

If you want to keep at the cutting edge of what is possible in the world of sliding doors, then look no further than the RÄUM Lift and Slide Door

Combining uninterrupted views, flexible design and fantastic aesthetics the RÄUM Lift and Slide Door also has an impressive specification. Despite the slim sightlines the RÄUM Lift and Slide Door carries up to 300kg of weight allowing you to span large apertures with fewer panels and reach heights of up to 2700mm. The size of double or triple glazed units does not affect the smooth single finger operation of the opening mechanism, and creates beautiful light open spaces.

The cornerless opening allows you to open up the interior of a property like never before and creating a breathtaking architectural statement.







Customise your Door

The RÄUM Lift and Slide 130LS is available in the ful RAL range of colours with dual colour also available as well as Coatex textured finish and a selection of designer handles the doors can truly be customised.

Choose High Performance

Together with high energy performance and stylish customisable looks, our doors make an excellent solution for low-energy contemporary architecture.

LIFT & SLIDE DOORS ENVIRONMENTAL ENHANCEMENTS







SECURITY

Your home and your family are the most precious things in life, so never compromise on security. RÄUM doors are designed with enhanced security features to keep out even the most determined intruders. All products have been rigorously tested with Secured by Design accreditation available as an optional upgrade.



INSULATION

Our exclusively designed polyamide thermal break system and multi-chambered profile enables us to achieve industryleading thermal performance in all our aluminium windows and doors. Combine this with high performance glazing and our sliding patio doors will help keep your house cosy and warm.



M DESIGN OPTIONS

Choose from a comprehensive range of designs using one, two or even three tracks with multiple sliding doors. Our sliding doors come in industry-leading maximum sizes, maximising the glass area and giving you unobstructed views.



SAFETY

Class one safety glass (that complies with Building Regulations part N) is fitted as standard to all our doors, which means that if it breaks there are no dangerous shards of glass to worry about.



COLOUR & FINISHES

There are literally hundreds of colours to choose from and you can have a different colour inside and out. You can choose between a matt or gloss finish, or opt for our special Coatex finish. You can even choose one of our realistic wood effect finishes if you prefer.

We offer three colours as standard, Jet Black, Traffic White and Anthracite Grey as well as any RAL colour finishes to order

STANDARD COLOURS



Traffic White RAL 9016



Jet Black and Anthracite Grey are in a matt finish as standard, high gloss option can be selected. Traffic White is satin as standard with high gloss as an option.

COATEX PREMIUM FINISH

Low maintenance, scratch resistant, metallic Coatex finish available in 3 colours as standard



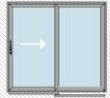




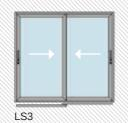


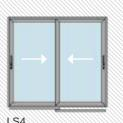
DOOR CONFIGURATIONS

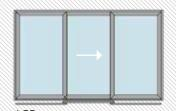
RÄUM 2 Track

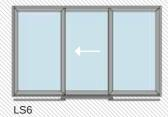


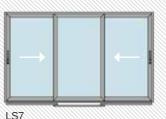


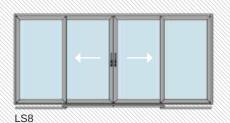


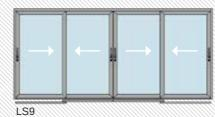




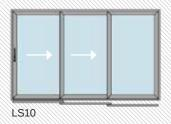


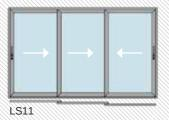


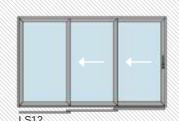


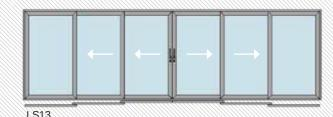


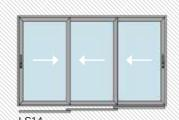
RÄUM 3 Track

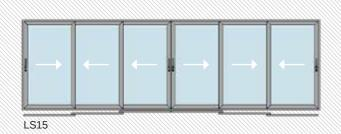











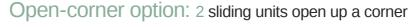




LIFT & SLIDE DOOR DESIGNS

Choose from a comprehensive range of designs using one, two or even three tracks with multiple sliding doors. Our sliding doors come in industry-leading maximum sizes, maximising the glass area and giving you unobstructed views.






The corner option sliding door allows you to invite nature inside, adding an extra dimension to your living area. Two doors glide apart to open up the whole corner with no fixed post to obstruct your view, which help to create a unique, stylish look and improve the functionality of the room at the same time.

PRODUCT SPECIFICATIONS

- RÄUM push up to 300kg with 2 fingers
- Any RAL colour to a standard 60 microns finish
- Siegenia 4 point locking is secure and burglar resistant. Tested to RC2 (EN1627-1630) standard
- 10 Year Guarantee
- Stainless steel rollers robust and durable
- · Teflon coated gaskets dirt won't stick
- Slim sightlines
- · Lift and slide operation

- Dual or Triple track slider
- Low threshold
- U values from as low as 1.38 W/m2k
- Glazing can accommodate sealed units up to 42 mm
- Luxury handles in 8 finishes
- Standard handles in a choice of silver, black, white and RAL colours
- Fibreglass reinforced polyamide breaks for enhanced thermal performance UF value of 2.35 W/m2K.



LIFT & SLIDE HANDLE OPTIONS

Serenity is a top quality hardware suite consisting of handles and finger pulls for the RÄUM aluminium lift and slide door.


The premium range of stainless steel handles are available in polished or brushed stainless steel and satin chrome. Whilst the standard range of Zinc handles are available in black, anthracite grey and white.

The soft lines of the lever not only look great but make Serenity very comfortable to use. This 'soft' look is carried over to the handle backplate which features rounded ends.

Benefits at a glance:

- Operates large & heavy lift/slide doors with minimal effort
- Positive location for further ease of use
- Attractive soft lines
- · Comfortable feel when in use
- Can be used on inside only, with external finger cup, or as a back to back pair for internal and external operation
- Available with or without profile cylinder hole
- Hi-grip version for extra clearance
- 6 attractive finishes: Black, White, Anthracite Grey, Satin Chrome, Brushed Steel and Polished Steel







RÄUM ALUMINIUM SLIMLINE WINDOWS

Whether you are building your dream house, designing a new extension, adding roof windows to an existing extension, enhancing an existing room with a picture window, or simply fitting new aluminium windows for their contemporary look, our made-to-measure systems can be designed to meet your specific requirements.



Aluminium window systems are low maintenance

Once fitted, the only maintenance aluminium window systems require is an occasional clean with a damp cloth. They will not rot, rust, or ever need repainting. Fitting a bespoke aluminium window system will not only keep your house looking good, it will keep repair work to an absolute minimum. Simply install them, then sit back and enjoy your home and garden without any further fuss.



Large, sleek windows

Aluminium is an inherently strong material. In fact, it is two and a half times stronger than uPVC. This core strength means aluminium window systems typically have a narrower frame and can support significantly larger areas of glass than plastic or timber-frame equivalents. In essence, fitting an aluminium window system gives you the ability to fit bigger and better looking windows.

WHY CHOOSE RÄUM?

Our aluminium windows are engineered for uncompromising performance and stunning aesthetics, but equally important are the options. As with all our products, you can choose from literally hundreds of colours in matt or gloss finishes, select one of the latest textured metallic finishes or even opt for one of our range of wood-grain effects. You can even have a different colour inside and out.

THE BENEFITS OF RÄUM WINDOWS







Aluminium is a stable material. It isn't prone to great expansion or contraction as the weather changes and it won't suffer the warping problems common with windows manufactured from other materials. Whatever the weather, aluminium window systems will open and close as intended time and again.



Our exclusively designed polyamide thermal break system and multi-chambered profile enables us to achieve industry-leading thermal performance in all our panoramic windows. Combine this with high performance glazing and our windows will help keep your house cosy and warm. We can even supply a system that achieves the exceptionally demanding Passive House standard.



SECURITY

Our windows are fitted with a state-of-the-art multi-point locking system and our internal glazing bead on sash windows prevents the removal of the glass from the outside. Combined with some clever design, this means our aluminium window systems are amongst the most secure on the market, meeting and often exceeding the requirements for some stringent British and European security standards.



WEATHER PROOFING

A combination of multiple weather gaskets and a rebated frame profile helps to keep out cold draughts. The multiple chambers in both the aluminium profile and the thermal break further help keep the British weather outside.



COLOUR & FINISHES

There are literally hundreds of colours to choose from and you can have a different colour inside and out. You can choose between a matt or gloss finish, or opt for our special Coatex finish. You can even choose one of our realistic wood effect finishes if you prefer.

We offer three colours as standard, Jet Black, Traffic White and Anthracite Grey as well as any RAL colour finishes to order

STANDARD COLOURS



Traffic White RAL 9016



Jet Black and Anthracite Grey are in a matt finish as standard, high gloss option can be selected. Traffic White is satin as standard with high gloss as an option.

COATEX PREMIUM FINISH

Low maintenance, scratch resistant, metallic Coatex finish available in 3 colours as standard



Coatex Anthracite Grey RAL 7016 Coatex Jet Black RAL 900





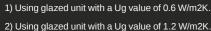
RÄUM ALUMINIUM SLIMLINE WINDOWS

KEY FEATURES

- Rigorously tested to offer the highest levels of performance
- Huge range of design options
- · Industry-leading thermal insulation
- Industry-leading weather resistance
- Industry-leading security Secured by Design
- Enhanced security with hinge-side security brackets
- Ultra-slim frame
- Two-stage keep offering night ventilation
- · Multi-point locking system
- · Double and triple-glazed options
- Choice of internal and external glazing

- · Unique thermal insulation profiles
- Easy-clean egress hinge option
- High quality stainless steel friction stays
- Optional trickle vent
- Four sill options
- Comprehensive range of handles and accessories
- · Literally hundreds of colour options
- · Dual-colour option different colour inside and out
- · Adjustable corner profiles for bay and bow windows
- · Strong and durable
- Low-maintenance





3) The security is tested by static and dynamic loads, as well as by simulated attempts to break in using specified tools. This variant requires specific accessories.

4) The water-tightness test involves applying a uniform water spray at increasing air pressure until water penetrates the window.

5) The wind-resistance test is a measure of the profile's structural strength and is tested by applying increasing levels of air pressure to simulate wind force



6) The air-tightness test measures the volume of air that would pass through a closed window at a certain air pressure.




RÄUM WINDOW HANDLE OPTIONS

- Contemporary, sculptured cranked handle available in both LH & RH variants
- ✓ Push to release locking mechanism
- ✓ Attractive, flush fitting push button
- ✓ Secure, key locking

- ✓ Colour-coded push button & screw cover cap
- ✓ Retrofit spindles available in profile specific sizes
- Easy-fit push button insert converts handle to Egress type in seconds







04/19. V5. Part number: BRRA 4002. All images are for illustrative purposes only. Actual products and colours may vary. Please ask your Installer for further details. The content of this document, photographic reproduction and technical details cannot be reproduced, in whole or in part, without explicit permission. Terms and conditions of sale apply, a copy of which is available on request. Created by Karma Design www.karmadesignuk.com

